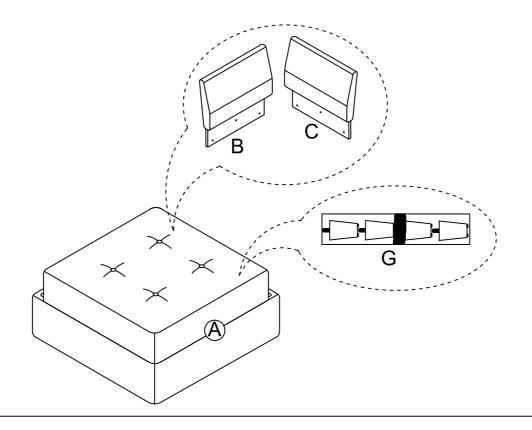


ITEM NO: 9557BUE-CR CORNER SEAT WITH STORAGE

| NO. | PARTS LIST | QTY | DESCRIPTION | NO. | PARTS LIST | QTY | DESCRIPTION |
|-----|------------|-----|----------------------------|-----|------------|-----|-----------------------------|
| A | ×××× | 1 | Seat Frame | н | 8 | 4 | Washer |
| В | | 1 | Left Back Rest | I | | 6 | Allen Bolt ØM8*35 |
| С | | 1 | Right Back Rest | К | 0 | 6 | Flat Washer M8*¢22*1.5mm |
| D | ++ | 1 | Left Back Cushion | L | 0 | 6 | Lock Washer M8 |
| E | (+ +) | 1 | Right Back Cushion | М | | 1 | Allen Key M5*100*50mm |
| F | Ŵ | 1 | Ear | N | | 2 | Clamp 60*40*5mm |
| G | | 4 | Plastic Leg 65*65*118mm | | | | |

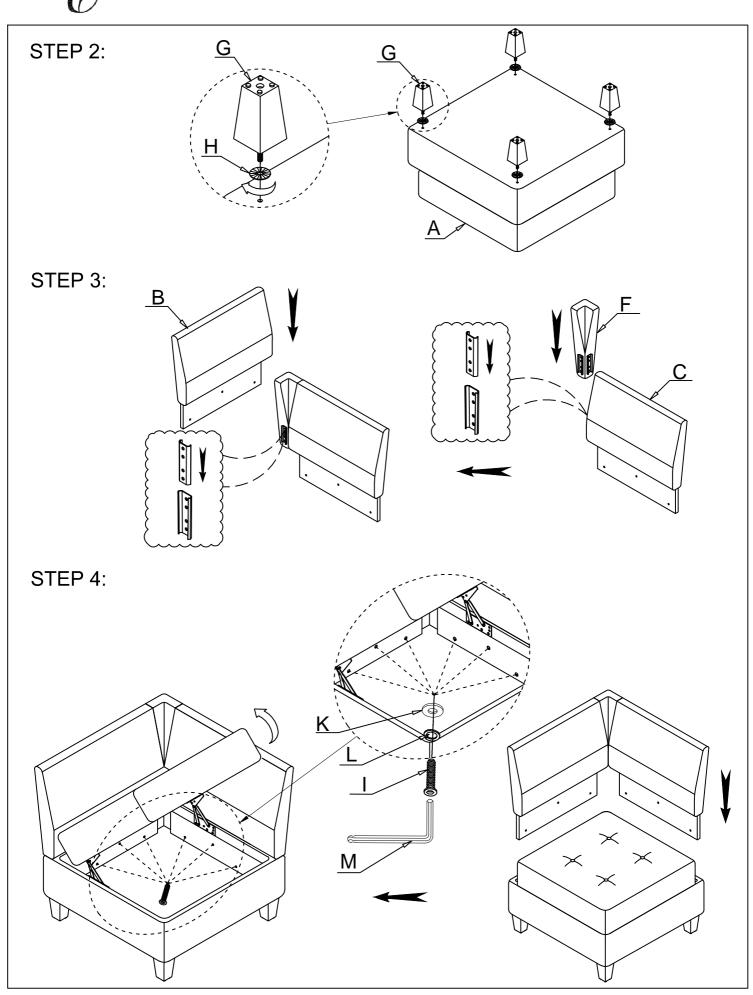
 $\begin{tabular}{ll} STEP 1: & Take out Left Back rest(B), Right Back rest(C), Plastic leg(G), Washer(H), Allen Bolt(I), Flat Washer(K), Lock Washer(L), Allen Key(M), Clamp(N) from the bottom. \\ \end{tabular}$



MADE IN VIETNAM Page: 1/4



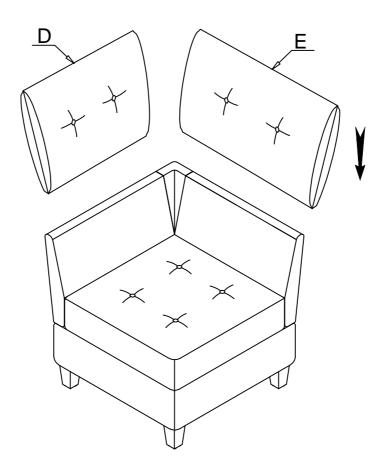
ITEM NO: 9557BUE-CR CORNER SEAT WITH STORAGE



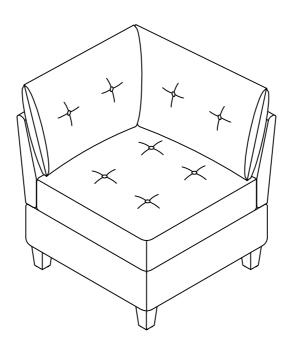


ITEM NO: 9557BUE-CR CORNER SEAT WITH STORAGE

STEP 5:



STEP 6:



CARE INSTRUCTION FOR FABRIC FURNITURE

In order to maintain the original appearance of your fabric funiture, please follow below simple care procedures.

°Avoid exposing furniture directly to sunlight or heating and air conditioning outlets. Exposure to sunlight or heating and air conditioning outlets will fade/damage fabric.

°Wipe gently with a damp soft cloth to remove dust, dirt and any grime build up.

MADE IN VIETNAM Page: 3/4



ITEM NO: 9557BUE-CR CORNER SEAT WITH STORAGE

